XTREME T SERIES

Transformer Based Three-Phase UPS from 10 - 120 kVA













Compact, high performance three phase power protection with excellent efficiency and scalable runtime for any type of it load, tertiary application, lighting or bulding and other business critical applications. The Xtreme T Series UPS brings the latest power conversion technology to the marketplace, using a three level design with a multimode architecture with a test generation components. These UPS aim to be functional, safe, easy to install and use.

Complete, Cost Effective Solution

- Online double conversion mode with an real full power, according to IEC 62040: kW=kVA (unity power factor design) means 25% more active power available compared to legacy UPS.
- Dual input mains allow you to manage independent power sources.
- Increased system availability placing UPS in parallel for N+1 and N+X redundancy.
- Internal manual bypass for easy maintenance without power interruption.
- Up to 8 pcs parallelable.
- · Multi language big LCD display

Tailored to Your Environment

- Low noise level and higher fan life time with intelligent fan speed control.
- · Flexible battery solutions.
- Compact, lightweight and easy to install.
- Frequency converter mode.
- Extended battery life with exclusive battery charging management for increased battery life.
- · Adjustable battery quantity.



TM

Lowest Total Cost of Ownership

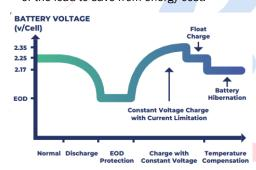
- Thanks to three level inverter design and a multi mode architecture that makes real time decisions between premium protection mode and premium efficiency mode brings higher efficiency even at 50% online load operation.
- 10% saving on energy losses compared to legacy UPS gives significant savings in energy.
- Significant reduction in energy loss.
- Reduced energy usage, air conditioning requirements and cooling operating costs.
- Energy Saver mode for global efficiency improvement on parallel systems.
- Up to 35 percent smaller than similar competitive solutions.
- Saves space with a reduced footprint.

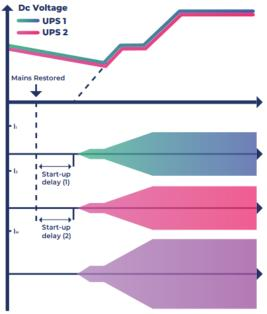
Easy Maintenance

- Built-in manual bypass to eliminate maintenance related downtime.
- Proactive detection of fan failure and switch fault for early diagnosis on UPS malfunction.
- Plug and play card design to simplify the maintenance process.
- Easy service by the help of modular power board concept.
- MTTR is less than 30 minutes.
- Lower spareparts cost by using common boards for different ratings.

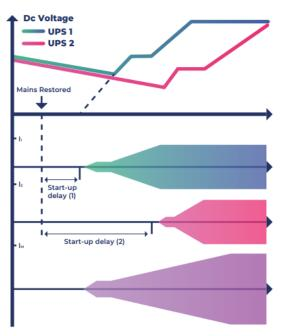
Intelligent Battery Management System

- Thanks to intelligent battery management system increase 35% battery life and maximizes battery performance, life time and reliability through intelligent charging.
- Temperature compensated battery charging monitors performing measurement of external and internal battery temperature and adjusting the charge current rate accordingly. Intelligent battery management system can sustain battery lifespan and the capacity of battery backed up through the functions of;
- Monitoring & compensation battery remaining capacity displayed in percentage.
- Overcharge/discharge protection.
- · Auto/manual battery test.
- Three charging modes ensure maximum battery availability.
- Constant current charging provides maximum rated current to the battery until the voltage rises to a pre-determined limit.
- A boost voltage is provided for a short term to reduce the battery recharge interval.
- Float charging maintains the battery at the recommend voltage.
- Adjustable battery charging time due to the level of the load to save from energy cost.





Dc voltage and AC current behaviour using the same value for delay time



Dc voltage and AC current behaviour using different value for delay time

High Performance Rectifier Clean Input Performance

• Thanks to the technology used, UPS solves installation problems in systems where the power supply has limited installed power, where the UPS is also powered by a generator or where there are compatibility problems with loads that generate harmonic currents; UPS has zero impact on its power source, being either the mains power supply or a generator. IGBT based rectifier and innovative control algorithm ensures an input Total Harmonic Distortion (THDi) of less than 3% and draws a pure sinusoidal waveform from the mains. This also provides UPS input power factor of >0.99.

Advantages

- Saving in the sizing of upfront equipment e.g. emergency generators, cablings and circuit breakers.
- No disturbances to nearby equipment; eliminate perturbation and outage on upfront electrical equipment, avoiding also any investigation and analysis cost due to malfunction In addition, UPS plays a filter and power factor correction role in the power network upstream of the UPS, as it eliminates harmonic components and the reactive power generated by the powered utilities

Programmable Soft Start

Start up delay function, to restart the rectifiers when mains power is restored if there are several UPS in the system. The programmable soft start allows the rectifier to ramp up in a programmable time period (0-15 seconds) thus eliminating in-rush current.

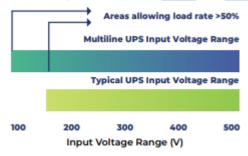
This feature reduces the need of oversizing the input power system (gensets, feeder cables, and over current devices).

Perfect Generator Compatibility

User programmable features such as slew rate, phase angle rate of change and voltage rate of change allow the UPS to quickly sync to a genset during emergency back. Thanks to its robust IGBT rectifier it is enough to choose generator with power only 20% higher rated than the UPS.

High Grid Adaptability

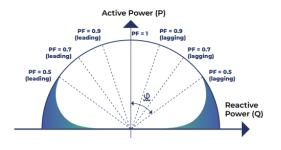
- 138-485 Vac wide input voltage range to minimize battery use: 485-305 Vac for 100% load; 305-138 Vac for 100%-40% load (derating linearly)
- 6 kV/5 kA lightning protection design, reducing lightning related failure rate.



Output Performance

High Output Power factor 1= Real Power (kW)

Real full power, according to IEC 62040: Output power factor of 1 (kW=kVA) rate provides 25% more active power compared to traditional UPS. Suitable for latest generation of servers (leading or unity power factor) without any reduction in active power from 1 leading to 1 lagging. Suitable also for leading power factor loads down to 0.9 without apparent power derating.



Total Harmonic Distortion (THD)

A distorted output voltage waveform affects the proper function of the load's equipment. The Xtreme T Series has very low output voltage THD, eve with connected 100% unbalanced or 100% non-linear loads.

Transient Response

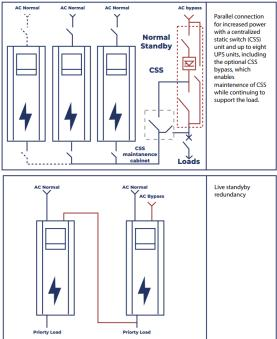
Transient response is very fast due to to control algorithms which reduces the need to oversize the UPS for pulse load applications.

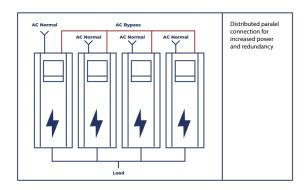
Redundant Parallel Features

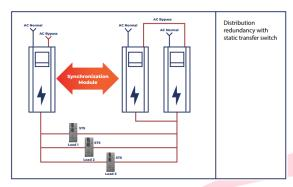
Thanks to unique control technology that can parallel UPS modules with true redundancy by eliminating any single point of failure, RPA provides a scalable paralleling technique that reduces operating footprint and increases system reliability by eliminating the need for external paralleling equipment and cabinets (centralized bypass and master control). One of the UPS modules in the system intelligently takes the leadership role, while the other UPS modules have access to all control parameters. If one UPS fails to operate, the load is automatically redistributed among the others. If the lead UPS fails to operate, then another UPS automatically takes on the leadership role.

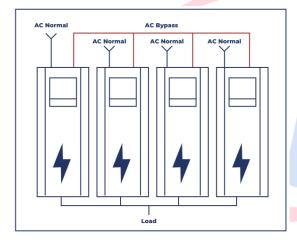
Parallel Operation Features;

- · Parallel connection with ring cable.
- Sequential Soft Start.
- Loop bus connection.
- · Distributed Control Logic.
- Autosensing disconnected parallel cable.
- Redundant Communication.
- Easy power update without any interruption.
- Full synchronization of parallel units.
- Isolated parallel operation card.
- Static bypass for all units.
- No Single Points of Failure









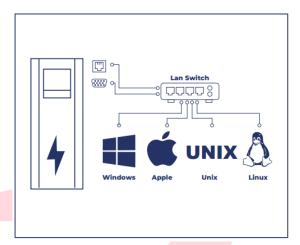
Self Load Power Test

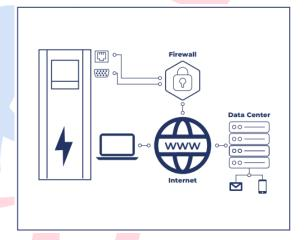
Only 4% incremental energy consumption. Full power test of Rectifier, Inverter, Bypass, Chokes, Capacitors, Cables and Fuses. Customer load safely supplied through maintenance bypass dummy load free.

Software & Connectivity Solutions

- Local communication with RS232 and RS485
- 2pcs configurable input contact
- · Relay board with alarms
- GenSet contact
- EPO contact
- USB
- Remote Monitoring Panel
- Battery Temperature Sensor for Temperature compensated charging
- JBUS, PROFIBUS Local connection
- SNMP IT Manager monitoring

- Environment sensors for Data Centers (Humidity, Temperature, Smoke, etc.)
- GSM, Telnet, GPRS communication
- PC & Server shutdown
- · Web page remote monitoring
- Building management system
- · E-mail alarm reporting
- Remote monitoring 24/7 technical Service





Features

- Three Level Technology
- Output Power Factor 1 (kVA=kW)
- On Line-Double Conversion Technology (Class VFI-SS-111)
- IGBT PWM Rectifier & Inverter Technology
- · Multi Processor Digital Control
- High Efficiency
- Higher efficiency with eco-mode (up to 98%)
- Low Input Current THD (≤3%)
- High Input Power Factor (>0.99)
- Low output voltage THD (≤2%)
- Short response time (≤2ms)
- Automatic soft-start
- Cold start
- Dual Input
- Advanced Battery Management
- DC/DC Charger/Booster
- Flexible battery count
- Wide Input Voltage Range
- Variable input low voltage depending on loading percentage (up to -36%)
- Short Circuit, Overload, Lightning and Surge Protection
- Paralellable Modules up to 8 units
- Intelligent redundancy management (n, n+1 and n+x)
- 256 Real Time Event Log with Detailed Parameters
- Static & Manual Bypass Operation
- Small Footprint and Easy Maintenance
- Data analyzing over user interface
- Advanced Communication Capabilities
- Remote monitoring and management software
- Perfect Generator Compatibility
- Programmable dry contacts



Model	EST 3310T	EST 3315T	EST 3320T	EST 3330T	EST 3340T	EST 3360T	EST 3380T	EST 33100T	EST 33120	
Nominal power (kVA)	10	15	20	30	40	60	80	100	120	
General										
Technology			Т	hree Level On-	Line double c	onversation V	FI-111			
Waveform	Three Level On-Line double conversation VFI-111 Sinusoidal									
Architecture	Stand Alone or Distributed Parallel up to 8 units									
Input										
Input voltage				380	400 415 V 3	Dh+N+DF				
Input frequency	380, 400, 415 V 3Ph+N+PE 45-65 Hz									
Voltage Tolerance (%100 load)										
<u> </u>	(-20)% (+20)%									
Voltage Tolerance (%40 load)	(-36)% (+20)%									
Input Power Factor	>0,99									
Input Current Harmonic**					≤3%					
Output										
Output voltage	380, 400, 415 V 3Ph+N+PE									
Output Voltage Tolerance	+1%									
Overall Efficiency** (AC-AC)	Up to 94% (Half load)									
Crest Factor	3:1									
Ecomode Efficiency	Up to 98,5%									
Nominal Output Frequency	50/ 60Hz +0,01 free run (Adjustable from LCD Panel)									
Output Power Factor	1.0 (0.9 , 0,8 (optional)									
THD of Output Voltage	1.0 (0.5 , 0,0 (optional)									
Bypass								IIVI	7	
Bypass				Ruilt in Autor	matic and Mai	ntenance Ryn	966			
Voltage Tolerance	Built in Automatic and Maintenance Bypass									
Transfer Time	±10%									
	0 ms									
Overload Capability				-	.50% load 1 n	ninute				
Battery					-/					
Battery Type					AGM / GEL / N					
Battery Test				Α	utomatic or M	lanual				
Battery Charge Time					<6h-8h					
Communication										
LCD Display				Graphica	I Icd screen, L	ed bar status.				
Communication Ports (Optional)		RS485	, Genset, SNN	иР, GSM Mode	em, Relay Con	tacts, Input Co	ontacts, Modb	us and USB		
Battery Temperature Sensor Contact	Available									
Emergency Power Off (Epo)	Yes									
Accessories (Optional)			Galva	nic Isolation T	ransformer, F	emote Monito	ring Panel			
Charger Capacity										
1.0 Model (max)	13A									
0.9 ,0.8 Model (max)	1/4A			4A				13A		
0.9, 0.8 model (with charge card option - max)	4A/13A					13A				
Battery Quantity										
External Cabinet with 4A Charger Option	30-40 pcs (Default 30 pcs)									
External Cabinet with 13A Charger Option	30-46 pcs									
Physical										
Dimensions H x W x D (mm)	800 x 30	00 x 700	990 x 3	00 x 850	1200 x	430 x950		1900 x 600 x 8	00	
Net Weight (kg)	148	164	218	241	310	380	452	454	515	
Environment										
Operating temperature (°C)					0°C - 40°	С				
Storage Temperature	-15°C/+ 55°C									
Proposed Temp. To Extend Battery										
Life					20 - 25°0					
Relative Humidity (%)				<	95% not cond	ensing				
Noise (at 1 meter)							<60 dB	Δ		
· · · · · · · · · · · · · · · · · · ·							7.5			
Protection Class					IP 20					
Protection Class Standard										

www.epi-ups.com